Preposition Match Game

This is a fun, light-hearted game to help your child practise using prepositions in sentences.

Equipment

- Preposition cards
- Object cards

Preparation

Before playing the game, print out the game playing cards and cut them out. Keep the cards in two separate piles (preposition cards and object cards). Tip: You may wish to laminate them if you have a laminator.

How to play

- First, shuffle each pile of cards (preposition cards and object cards) and place them face down.
- The youngest player goes first. Each player must select a card from each pile. They then have to make a sentence that includes the object and the preposition. For instance, if you select a preposition card that says 'inside' and an object card with a picture of a 'cake', you could say, 'the cake is inside the box.' The other players have to agree that the sentence makes sense. The player can then keep that pair of cards.
- The person with the most pairs at the end of the game is the winner.

Miss a turn card

A player may pick up a miss a turn card in the preposition card pile. If so, they keep the miss a turn card it is the next player's turn.

Steal card

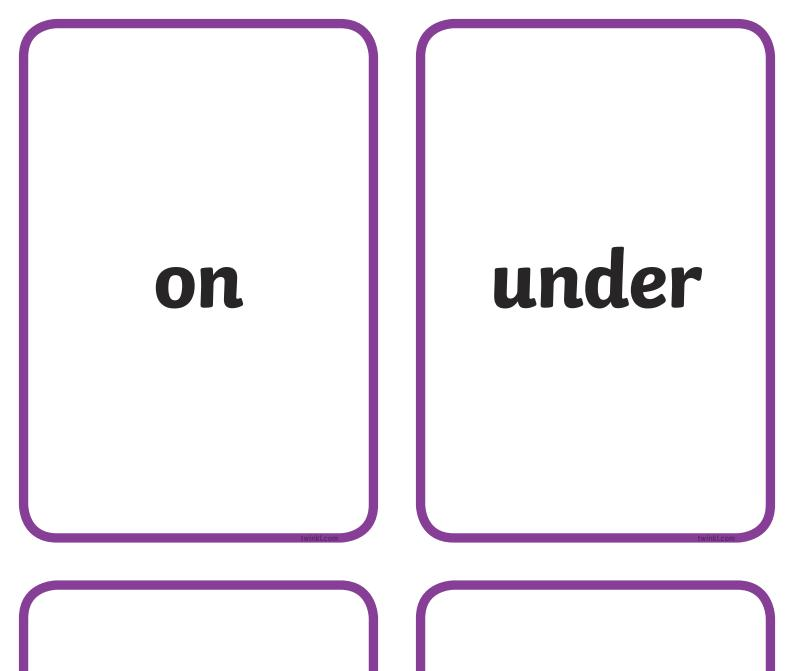
Some of the cards in the object pile say 'steal'. If you get this card, you can steal a pair of cards of any opponent who has at least one set of cards. You can choose the opponent you wish to steal from an ask them for a pair of their cards. You must then say a sentence using the preposition and object in that set of cards. If you say a correct

sentence, you get to keep that set of cards and add it to your collection.









behind

in front of

inside

outside

opposite

adjacent to

through

across

due to

On Monday

at 1 o'clock

beyond


below


miss a turn!


miss a turn!

miss a turn!

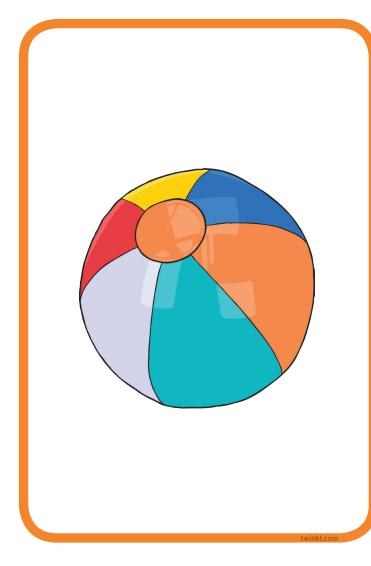












steal!

steal!

steal!